

PROFILE REPORT

by Harrison G. Gough, Ph.D.

Prepared for

JOHN SAMPLE

(ID # 129244332835)

August 16, 2011

PART I

Reliability of the protocol

The CPITM protocol has been reviewed for unreliability, whether caused by an overly favorable self-portrait, an unduly critical self-representation, or the giving of too many atypical and possibly random responses. **The protocol shows no evidence of invalidity**. The number of items left blank was 0.

PART II

Classification for type and level

CLASSIFICATIONS SPECIFIC TO JOHN SAMPLE

Classification for type: Alpha
Classification for level: 6

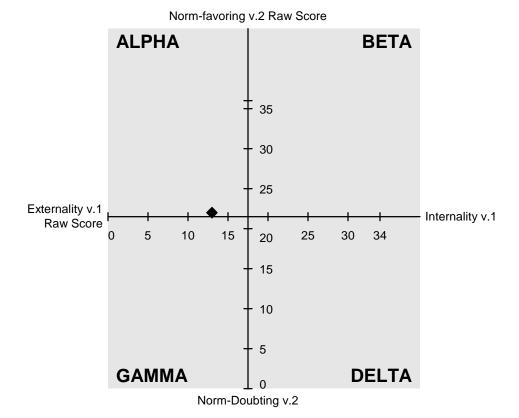
Type and Level Scores: Raw Standard

 13
 41
 v.1 (internality)

 22
 50
 v.2 (norm-favoring)


 46
 66
 v.3 (ego integration)





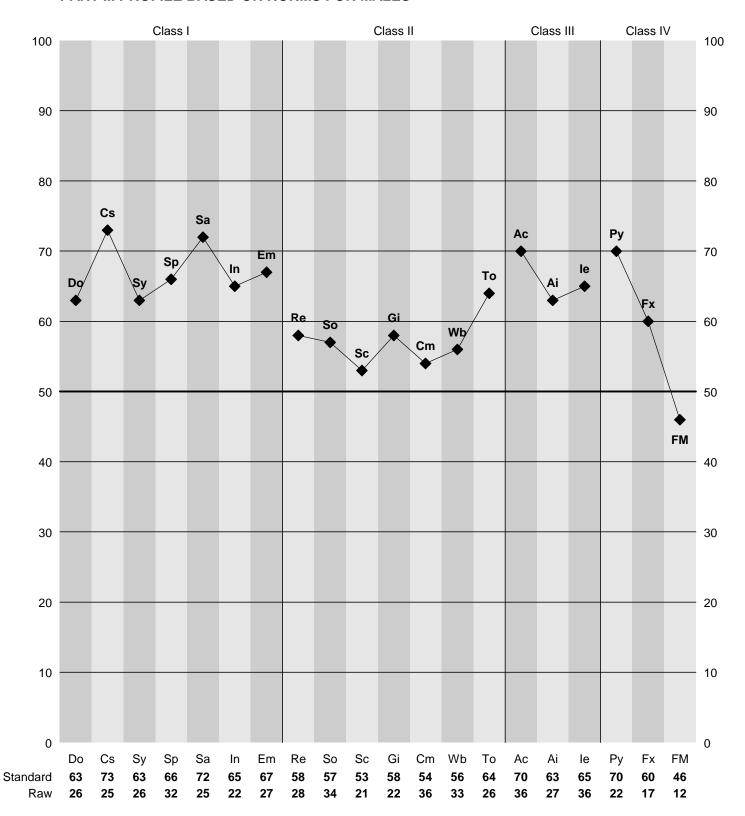
The scores on v.1 and v.2 obtained by JOHN SAMPLE place him in the Alpha quadrant, as shown above. The following brief description of the Alpha type gives some of the important implications of this classification.

The Alpha type or lifestyle is defined by below average scores on vector 1, and above average scores on vector 2. Alphas, therefore, tend to be involved, participative, entrepreneurial, and rule-favoring. At their best, they can be charismatic leaders and instigators of constructive social action. At their worst (low scores on v.3), they are rigid in their beliefs, intolerant of those who think differently, authoritarian and punitive, and seemingly incapable of introspection or candid self-evaluation.

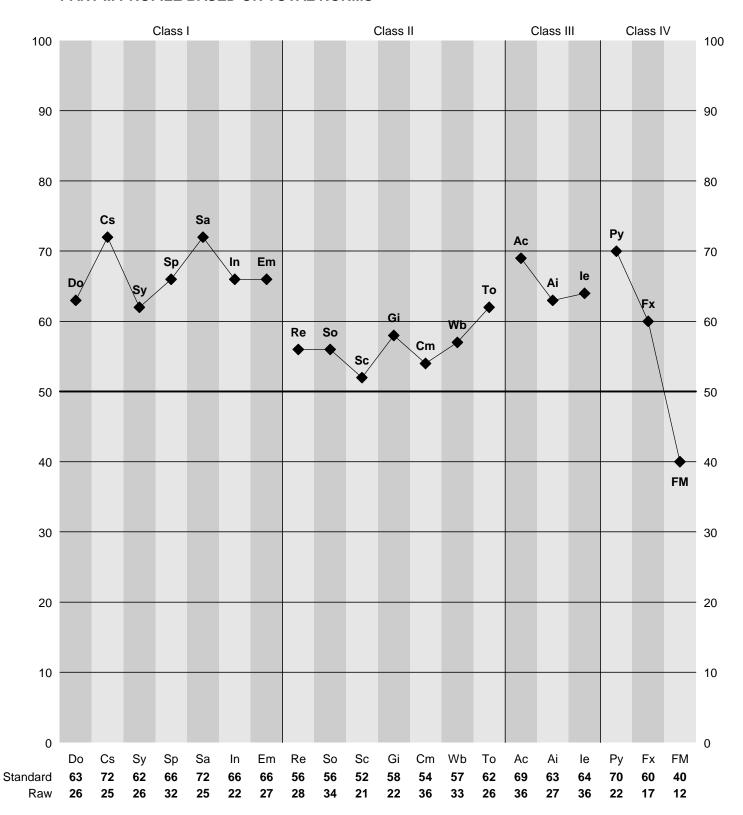


In regard to ego integration as indicated by the v.3 scale score, JOHN SAMPLE is at **level 6**, suggesting **a distinctly favorable** realization of the potentialities of his type. For persons at this level, one can expect superior initiative and self-confidence, along with good leadership skills.

PART III PROFILE BASED ON NORMS FOR MALES



PART III PROFILE BASED ON TOTAL NORMS



PART IV

Seven special purpose scales

From time to time, various special purpose scales and indices have been and will continue to be developed. These measures will not always be relevant to the purposes of testing, but in certain circumstances they may be quite informative. At the present time, seven special purpose scales are included in the CPITM Profile Report. Three of them (Managerial Potential, Work Orientation, and Law Enforcement Orientation) are directly related to occupational issues. The other four pertain to creativity, leadership, amicability, and the tender versus tough-minded continuum. For information on the development, validation, and norming of these scales, see the CPITM Manual and the references it cites.

SCALES AND SCORES

Scale	Symbol	Raw Score	Standard Score for Males	Standard Score for Total Norms
Managerial Potential	Мр	25	62	62
Work Orientation	Wo	33	59	59
Creative Temperament	СТ	26	62	62
Leadership Potential	Lp	54	59	59
Amicability	Ami	27	60	59
Law Enforcement Orientation	Leo	22	43	44
Tough-Mindedness	Tm	26	60	61

